Submit a Manuscript: http://www.wjgnet.com/esps/ Help Desk: http://www.wjgnet.com/esps/helpdesk.aspx DOI: 10.4254/wjh.v6.i10.759

World J Hepatol 2014 October 27; 6(10): 759-765 ISSN 1948-5182 (online) © 2014 Baishideng Publishing Group Inc. All rights reserved.

META-ANALYSIS

# Predictability of IL-28B-polymorphism on proteaseinhibitor-based triple-therapy in chronic HCV-genotype-1 patients: A meta-analysis

Nicolae-Catalin Mechie, Christian Röver, Silke Cameron, Ahmad Amanzada

Nicolae-Catalin Mechie, Silke Cameron, Ahmad Amanzada, Department of Gastroenterology and Endocrinology, University Medical Center Goettingen, Georg-August-University, 37075 Goettingen, Germany

Christian Röver, Department of Medical Statistics, University Medical Center Goettingen, Georg-August-University, 37073 Goettingen, Germany

Author contributions: Mechie NC and Röver C contributed equally; Mechie NC works as resident, specializing in gastroenterology and hepatology; the statistical analysis was performed by Röver C; he is medical statistician; Amanzada A formulated the study concept; he is specialized in internal medicine, his research focus is hepatology; Mechie NC and Amanzada A independently made the data extraction; Amanzada A, Mechie NC and Röver C analyzed the research quality and interpreted the data; Cameron S critically revised the manuscript for intellectual content; she is specialized in internal medicine and gastroenterology; all authors contributed to the writing of the manuscript and approved it.

Correspondence to: Dr. med. Ahmad Amanzada, MD, Division of Gastroenterology and Endocrinology, University Medical Center Goettingen, Georg-August-University, Robert-Koch-Straße 40, 37075 Goettingen,

Germany. ahmad.amanzada@med.uni-goettingen.de Telephone: +49-551-3920146 Fax: +49-551-396921 Received: June 6, 2014 Revised: July 29, 2014

Accepted: September 6, 2014 Published online: October 27, 2014

## Abstract

AIM: To investigate the predictability of interleukin-28B single nucleotide polymorphism rs12979860 with respect to sustained virological response (SVR) in chronically hepatitis C virus (HCV) genotype-1 patients treated with a protease-inhibitor and pegylated interferon-a (Peg-INF- $\alpha$ ) based triple-therapy.

METHODS: We searched PubMed, the Cochrane Library and Web of Knowledge for studies regarding the interleukin 28B (IL-28B)-genotype and protease-inhibitor based triple-therapy. Ten studies with 2707 patients

were included into this meta-analysis. We used regression methods in order to investigate determinants of SVR.

RESULTS: IL-28B-CC-genotype patients achieved higher SVR rates (odds 5.34, 95%CI: 3.81-7.49) than IL-28B-non-CC-genotype patients (1.88, 95%CI: 1.43-2.48) receiving triple-therapy. The line of therapy (treatment-naïve or -experienced for Peg-INF- $\alpha$ ) did not affect the predictive value of IL-28B (P = 0.1). IL-28B-CC-genotype patients treated with protease inhibitorbased triple-therapy consisting of Boceprevir, Simeprevir, Telaprevir or Vaniprevir showed odds of 3.38, 14.66, 7.84 and 2.91, respectively. The odds for CC genotype patients treated with Faldaprevir cannot be quantified, as only a single study with a 100% SVR rate was available.

CONCLUSION: IL-28B-SNP predicts the outcome for chronic HCV genotype-1 patients receiving protease inhibitor-based triple-therapy. The predictive value varies between the different protease inhibitors.

© 2014 Baishideng Publishing Group Inc. All rights reserved.

Key words: Hepatitis C virus; Direct antiviral agents; Interleukin 28B; Sustained virological response; Metaanalysis

Core tip: Hepatitis C is a world health problem and represents a dynamic field of research for new therapeutic options. Recently direct antiviral agents such as protease inhibitors have been developed which, in addition to pegylated interferon-a and Ribavirin, obtain higher sustained virological response (SVR) rates. Of note, costs are higher and side effects are more common. The data regarding the predictive value of Interleukin 28B (IL-28B) are controversial. This meta-analysis was conducted on 2707 patients treated with different protease inhibitors. Its aim was to clarify the predic-



tive value of IL-28B on SVR in protease inhibitor-based triple-therapy, allowing the possibility of personalized treatment.

Mechie NC, Röver C, Cameron S, Amanzada A. Predictability of IL-28B-polymorphism on protease-inhibitor-based triple-therapy in chronic HCV-genotype-1 patients: A meta-analysis. *World J Hepatol* 2014; 6(10): 759-765 Available from: URL: http://www.wjgnet.com/1948-5182/full/v6/i10/759.htm DOI: http://dx.doi.org/10.4254/wjh.v6.i10.759

#### INTRODUCTION

Hepatitis C virus (HCV) is a global health Problem. According to the World Health Organization, approximately 150 million people are chronically infected with HCV, and it is estimated that more than 350 thousand are dying each year<sup>[1]</sup>. HCV is responsible in Europe and North America for 50% of liver cirrhosis and 25% of hepatocellular carcinoma<sup>[2-4]</sup>.

HCV has 7 genotypes (1 to 7) and approximately 100 subtypes<sup>[5]</sup>. Genotype 1, which is the most common HCV genotype in Western countries, has the worst prognosis and response to antiviral treatment in comparison to other genotypes<sup>[6-8]</sup>.

In the last years the standard therapy (Standard of care, SOC) for HCV consisted of pegylated Interferon- $\alpha$  (Peg-IFN- $\alpha$ ) and Ribavirin (RBV)<sup>[9]</sup>. Recently, several direct antiviral agents (DAA) were developed, such as the protease inhibitors (PI) Boceprevir (BOC), Telaprevir (TVR), Vaniprevir (VNP), Faldaprevir (FLP) and Simeprevir (SMP)<sup>[10-13]</sup>. In pivotal studies, patients treated with BOC or TVR and Peg-IFN- $\alpha$ /RBV achieved significantly higher sustained virological response (SVR) rates compared to standard therapy<sup>[11-14]</sup>. These new treatment options bring new hopes for chronically HCV infected patients but they have more side effects and higher costs<sup>[10]</sup>.

Treatment predictors are important tools for the management of therapy in patients with chronic HCV infection. For the current standard treatment with Peg-IFN- $\alpha$ /RBV in patients with chronic HCV infection, HCV genotypes 2 and 3, low baseline viral load, ethnicity, younger age, low  $\gamma$ -GT levels, low  $\gamma$ -GT/ALT level, absence of advanced fibrosis/cirrhosis, and absence of steatosis in the liver have been identified as independent pretreatment predictors of a SVR<sup>[15,16]</sup>.

After initiation of treatment, rapid virological response (RVR, undetectable HCV-RNA at week 4 of therapy) is the best predictor of SVR independent of HCV genotype<sup>[16]</sup>. Recently, several genome-wide association studies showed that a single nucleotide polymorphism (SNP) within the interleukin 28B (IL-28B) gene is significantly associated with treatment outcome under standard treatment in chronically HCV genotype-1 infected patients<sup>[17-19]</sup>. IL-28B rs12979860 is the most investigated allele of IL-28B in Europe and North America. The data about the predictive value of IL-28B-genotype

in HCV genotype-1 and triple-therapy are inconsistent. In the studies with VNP, IL-28B-genotype had no predictive value for the treatment<sup>[13,20]</sup>. In the studies by Poordad *et al*<sup>21]</sup>, Fried *et al*<sup>22]</sup>, Bronowicki *et al*<sup>23]</sup>, Sulkowski *et al*<sup>24]</sup> and Akuta *et al*<sup>25]</sup>, IL-28B-CC-genotype had a favorable prognosis. In the study by Flamm *et al*<sup>26]</sup> for Boceprevir, genotype IL-28B-TT had a favorable prognosis and by Jacobson *et al*<sup>27]</sup> and Pol *et al*<sup>28]</sup>, IL-28B-genotype had a limited influence on SVR. However, more information about the predictability of IL-28B-genotype would allow physicians to individualize antiviral HCV therapy.

Therefore, we conducted this meta-analysis to investigate the predictive value of IL-28B rs12979860 (CC vs CT + TT) allele for SVR in chronically HCV genotype-1 infected patients treated with a triple-therapy regimen consisting of a DAA (BOC, TVR VNP, FLP or SMP) and Peg-IFN- $\alpha$ /RBV.

## **MATERIALS AND METHODS**

We searched in PubMed, Web of Knowledge and the Cochrane Library databases, for relevant articles (full text and meeting abstracts) up to January 2014 regarding the following the next key words: "Boceprevir" or/and "SCH503034", "Telaprevir" or/and "VX-950", "Ciluprevir" or/and "BILN 2061", "Simeprevir" or/and " TMC435", "Danoprevir" or/and "R7227", "Vaniprevir" ("MK-7009"), "MK-5172", "Faldaprevir" ("BI201335"), "Narlaprevir" ("SCH900518"), "Asunaprevir" ("BMS-650032"), "PHX1766", "GS-9256", "GS-9451", "ABT450", "IDX320", "ACH-1625". All these DAAs were used as search words in order to avoid missing studies which have determined IL-28B polymorphism for a triple therapy. Because a large number of patient samples were retrospectively tested for IL-28B genotype and some of these results were only presented in meetings, we have decided to include also the meeting abstracts in our metaanalysis. In order to identify relevant studies, the references of the articles included were manually searched. We did not find any other articles that corresponded to our inclusion criteria. The studies search was performed using manual search for Cochrane Library and EndNote X7 for PubMed and Web of Knowledge databases.

The inclusion criteria were: studies with human subjects, more than 18 years of age, HCV genotype-1 patients, treatment with triple-therapy (IFN therapy-naïve and -experienced) with determined IL-28B genetic polymorphism for rs12979860 allele. Only articles in English were included. The exclusion criteria were: HCV/HIV or HCV/HBV co-infection, liver transplantation recipients, pediatric studies and IL-28B genetic polymorphism other than rs12979860. SVR was defined as undetectable HCV-RNA 24 wk after end of treatment.

The studies were reviewed independently by two authors (NCM and AA). All differences were resolved by consensus among these two authors. Our analysis was based on the original published data. For consistency we refrained from contacting the authors of the individual studies. From the studies, the following data were ex-



Table 1 Characteristics of included trials											
Ref.	DAA type	Patient type	IL-28B SNP (n)	DAA SVR (n)		DAA Non SVR (n)		SOC SVR (n)		SOC Non SVR (n)	
				СС	Non CC	СС	Non CC	СС	Non CC	СС	Non CC
Akuta et al <sup>[25]</sup>	TVR	Mixed	68	31	10	6	21				
Bronowicki et al <sup>[23]</sup>	TVR	Naïve	141	30	30	2	48	7	6	4	14
Flamm et al <sup>[26]</sup>	BOC	Experienced	146	12	52	7	24	5	6	5	35
Fried et al <sup>[22]</sup>	SMP	Naïve	153	34	56	1	16	12	17	0	17
Jacobson et al <sup>[27]</sup>	TVR	Naïve	454	84	127	11	71	35	25	20	81
Lawitz et al <sup>[20]</sup>	VNP	Experienced	131	14	67	9	16	1	3	2	19
Manns et al <sup>[13]</sup>	VNP	Naïve	65	22	14	3	10	4	6	1	5
Pol et al <sup>[28]</sup>	TVR	Experienced	527	60	209	16	137	5	13	12	75
Sulkowski et al <sup>[24]</sup>	FLP	Naïve	110	22	34	0	14	9	12	2	17
Poordad et al <sup>[21]</sup>	BOC	Naïve	653	107	198	25	106	50	43	14	110
		Experienced	259	39	105	11	52	6	10	7	29

DAA: Direct acting agents; TVR: Telaprevir; BOC: Boceprevir; SMP: Simeprevir; VNP: Vaniprevir; FLP: Faldaprevir; CC or non CC: Genotype of IL-28B.

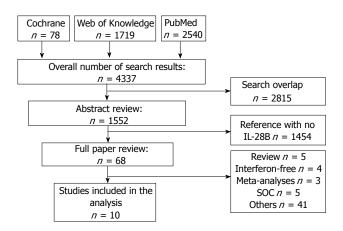


Figure 1 Flow chart of systematic review of protease inhibitor based triple therapy.

tracted: First author, year of publication, type of patients (IFN therapy-naïve or -experienced), total number of patients, the number of patients with determined IL-28B-genotype, type of DAA, IL-28B genetic polymorphism.

The statistical analysis was performed by CR. We used logistic regression to model the chance of a SVR and investigate potential influential factors. In a logistic regression, binary outcome data are modeled based on the *odds* of events (here: SVR). As is usual regression, the *odds* are then formulated as a function of (potential) explanatory variables. Random effects were included in order to accommodate heterogeneity between studies<sup>[29]</sup>. As the available data allow to fit a multitude of plausible variations of regression models to the data, we approached the *model selection* problem *via* Bayesian Information Criterion (BIC)<sup>[30]</sup>, which allows to compare and select models based on a single adequacy measure. All analyses were performed using the *R* software (www.r-project.org) and the *lme4* package.

#### **RESULTS**

#### Literature search

Four thousand three hundred and thirty-seven studies were initially identified on the bases of DAAs. After re-

moving duplicate citations, the remaining 1522 studies were searched for data regarding IL-28B polymorphism and qualified for abstract review. Among the remaining studies, 1454 studies had no data regarding IL-28B and were excluded. The rest 68 studies were selected for a "full paper review". Among these remaining 68 studies, five of them were reviews. Four of them included only interferon-free therapy. There were three meta-analyses which were excluded. Five studies described only SOC therapy. Another 41 studies and meeting abstracts, including preliminary and subgroup analysis from large trials data, rs8099917 IL-28B allele and non-human studies, had to be excluded (Figure 1).

This meta-analysis is based on the following 10 studies: 7 full text studies and 3 meeting abstracts with a total of 2707 IL-28B patients. The studies of Akuta *et al*<sup>25</sup>, Bronowicki *et al*<sup>23</sup>, Jacobson *et al*<sup>27</sup> and Pol *et al*<sup>28</sup> investigated the interaction between IL-28B genotype and SVR in patients receiving TVR based triple-therapy. The study from Akuta *et al*<sup>25</sup> had no patients with IL-28B genotype receiving SOC. The studies of Flamm *et al*<sup>26</sup> and Poordad *et al*<sup>21</sup> analyzed the BOC based triple-therapy. VNP was used as DAA in the studies of Lawitz *et al*<sup>20</sup> and Manns *et al*<sup>13</sup>. For SMP and FLP only one study could be included for each of them (Fried *et al*<sup>22</sup> and Sulkowski *et al*<sup>24</sup>; Table 1).

# Comparison of dual and triple therapy

Figure 2 illustrates the estimated *odds* and associated *confidence intervals* of a SVR, contrasting dual and triple therapy, and CC and non-CC genotypes. When using conventional dual therapy, the *odds* for SVR are around 0.34 for non-CC genotype (corresponding to Pr = 25% probability), which increases to 1.98 (Pr = 66%) for CC genotype. For triple therapy the *odds* are more favorable, 1.88 (Pr = 65%) for non-CC and 5.34 (Pr = 84%) for CC genotype. The interaction effect between genotype and type of therapy is significant (*P* = 0.00126), *i.e.*, the *odds ratio* between genotypes differs between therapy types (and vice versa). According to the BIC, this model, including a treatment indicator (double *vs* triple), a genotype effect and their interaction fits the data best models that we investigated. In addition including subsets of the



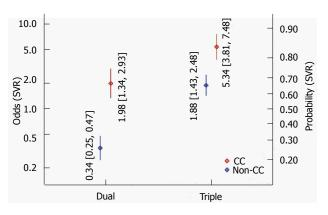


Figure 2 Odds/probabilities of obtaining a sustained virological response with regard to interleukin 28B-genotype and different therapy regimen. The differences between the shown estimates correspond to the odds ratios. A greater difference of odds between the both IL-28B-genotype corresponds to a more beneficial effect. SVR: Sustained virological response; IL-28B: Interleukin

above variables or use a treatment indicator are also differentiating between different types of DAA.

#### Comparison of individual DAA types

In addition to the results that came out as best-fitting according to the BIC, we also analyzed the analogous results where protease inhibitor-based triple-therapy is broken down into individual subtypes (DAAs). Comparing this model and the previous one (including interactions in both cases) in an ANOVA, the difference between DAAs actually is significant (P = 0.0013). The resulting estimates are illustrated in Figure 3. Among the different DAA types, the estimated odds for SVR tend to be larger than for double therapy and greater for CC than for non-CC genotype. The only two exceptions were VNP, where SVRs for both genotypes appeared to be of the same order of magnitude and FLP, where the CC-odds could not be quantified. For FLP, our data originate from a single study with a 100% SVR rate (22 out of 22 patients) for CC genotype; so all we can say is that the evidence is supports effectiveness of FLP in CC genotype patients. Otherwise, for the CC genotype, the greatest odds for SVR are estimated for SMP (OR = 14.66, corresponding to Pr = 94%), whilst for non-CC genotypes, the greatest odds are estimated for VNP (OR = 3.28, Pr = 77%). As in the previous model, the interaction effect between treatment type and genotype was significant (P < 0.001).

# Effect of patient type (IFN- $\alpha$ -treatment-naïve vs IFN- $\alpha$ -experienced)

Consideration of the patient type (IFN- $\alpha$ -treatment-naïve patients vs patients having previously experienced IFN- $\alpha$ treatment) in the regression model did not improve the model fit. Even in the best-fitting model among the ones including a patient-type effect, the patient type regarding previously IFN- $\alpha$  therapy was not significant (P = 0.1).

# DISCUSSION

The main results of this meta-analysis are: (1) IL28B-

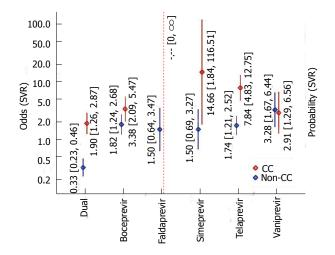


Figure 3 Odds/probabilities of a sustained virological response with regard to interleukin 28B-genotype in different protease inhibitor based triple therapy. The differences between the shown estimates correspond to the odds ratios. A greater difference of odds between the both IL-28B-genotype corresponds to a more beneficial effect. SVR: Sustained virological response; IL-28B: Interleukin 28B.

CC-genotype patients receiving protease inhibitor-based triple-therapy have a higher SVR rate than the IL-28Bnon-CC-genotype patients with the same treatment type, (2) considering sub-types of DAAs, the effect appears to be present for BOC, FLP, SMP and TLP, but possibly not for VNP; (3) IL-28B-CC-genotype patients have higher SVR rates both, in IFN-naïve and IFN experienced.

Genome-wide association studies in 2009 showed that different polymorphisms in the region of IL-28B are associated with SVR in patients chronically infected with HCV genotype-1, treated with Peg-INF- $\alpha$  and RBV<sup>[17-19]</sup>. The IL-28B gene is located on the 19 chromosome. The molecular and immunological mechanism of the IL-28B influence on SVR remains unclear<sup>[17-19]</sup>. Lately a dinucleotide polymorphism ss469415590 (TT/ΔG) was described to be a better genetic predictor, as IL-28B (INF-λ3) for HCV clearance in chronically HCV genotype-1 infected patients treated with SOC  $^{[31\text{-}33]}$  . Moreover, only the  $\Delta G$  of this dinucleotide polymorphism creates a novel type III interferon protein, IFN-λ4. Absence of IFN-λ4 protein is thus supposed to favor resolution of HCV infection<sup>[31,33]</sup>.

The determination of IL-28B rs12979860 genotype can help to shorten the therapy duration. Genotyping of IL-28B polymorphisms can further be used to improve patient compliance, to remain on treatment in spite of side effects and to defer treatment in patients with low likelihood of response<sup>[34]</sup>. The American Association for the Study of Liver Diseases suggests IL-28B polymorphism as a robust predictive marker for treatment decision with Peg-INF-α/RBV or in combination with DAA. Testing is useful if it impacts the treatment decision of either patient or physician. Also in studies with interferon-free therapy regimens IL-28B-CC-polymorphism was associated with better early viral kinetics and higher reduction of viral RNA<sup>[35]</sup>. Other interferon-free treatment regimens replicated these findings for IL-28B genotypes<sup>[36]</sup>.

WJH | www.wjgnet.com

762

Recently, a pangenotypic polymerase inhibitor named sofosbuvir was approved in the United States of America and Europe for the treatment of chronically HCVinfected patients. In selected patients sofosbuvir achieves an SVR rate of approximately 90%. However, a 24-wk therapy with sofosbuvir and ribavirin costs about US\$ 169000<sup>[37]</sup>. Cost-effectiveness analysis show that there is no need to treat patients with IL-28B-CC allelic variation with sofosbuvir urgently because they do not necessarily benefit from such a therapy referring to the SVR rate<sup>[38]</sup>. Nevertheless, regarding the economic aspects the secondgeneration protease inhibitors will not be cheaper. For this reason, we need more information about predictive factors in order to detect the individuals who benefit most from an antiviral treatment with polymerase inhibitors. Through the use of predictive factors it will be possible to achieve the highest rate for SVR and the least side effects as well as reducing the cost significantly. Certainly, the IL-28B polymorphisms will play a major role in the

Our analyzes showed that IL-28B-CC patients could be treated with a protease inhibitors, either with FLP or SMP. Patients with IL-28B-CC who were treated with either FLP or SMP showed a SVR rate of 100% or 94%, respectively. Therefore, patients with IL-28B-CC genotype could be treated preferably with either FLP or SMP and the IL-28B-non-CC genotypes could be treated preferably with either the polymerase inhibitor sofosbuvir or with a combination of polymerase and protease inhibitors in case of an interferon-intolerance<sup>[37]</sup>.

The difference between the IL-28B SNP predictive effect in triple and dual therapy is significant, suggesting that the effect of IL-28B on the *odds* of a SVR is smaller for triple-therapy than for dual-therapy.

Regarding BOC, the individual studies initially had contradictory results. The study conducted by Flamm *et al*<sup>26</sup> showed that for the IL-28B-TT rs12979860 genotype BOC had a favorable prognosis. However this study had a smaller number of participants than the SPRINT2 and RESPOND2 trials. Poordad *et al*<sup>21</sup> analyzed the data from these studies and showed that IL-28B-CC rs12979860 genotype patients were more likely to achieve a SVR. Our analysis showed that in the case of the patients treated with BOC the CC-genotype has a favorable prognosis.

For FLP and SMP, we could only include one study each, with a relatively small number of participants. For FLP, the *odds* for the CC genotype could not be quantified, due to the fact that our data originate from a single study with 100% SVR rate, indicating a strong beneficial effect.

In the case of SMP, the IL-28B-CC-genotype has the second best *odds* among all DAAs, but with a large *CI* because of the limited number of patients that were included in the study. Therefore, future studies with these DAAs are needed to confirm these results. Our meta-analysis showed that SMP based triple therapy is more likely to produce SVR in CC-genotype patients; therefore we recommend IL-28B genotyping before initiation of

this treatment.

The studies by Pol *et al*<sup>28</sup> and Jacobson *et al*<sup>27</sup> showed that IL-28B-genotype has a limited and non-significant predictive value for a SVR regarding the triple-therapy with TVR. Both of them are analyses of the data from larger trials (Pol *et al*<sup>28</sup>) from REALIZE and Jacobson *et al*<sup>27</sup> from ADVANCE US) stipulating that TVR based triple-therapy increase the SVR rate through all IL-28B genotypes, especially for the IL-28B-non-CC genotype patients. In our analysis TVR based regimes included a larger number of studies (n = 4). The results were significantly favorable for IL-28B-CC-genotype patients. This result can be explained by the fact that Akuta *et al*<sup>25</sup> studied the predictive value of IL-28B-genotype only in Asian patients infected with genotype 1B, with higher SVR rates while the other studies included wider ranges of ethnicities.

IL-28B SNP has a predictive role for both, IFN-naïve and IFN-previously treated patients. For the SOC-double therapy this meta-analysis did not show evidence for a difference in treatment effect between patient types.

The strong points of our meta-analysis is the large number of patients (n = 2707), the included studies were randomized, controlled studies and the inclusion of various number of DAA types (n = 5). The limitations of our meta-analysis are the relatively small number of studies for some DAAs types (SMP, FLP), even though both, full text and meeting abstracts were included into the search. Another limitation to our study could be the absence of information on the influence of baseline viral loads on SVR and race in correlation with the IL-28B SNP. No long-term data are available yet. Furthermore, this meta-analysis reflects the methodological problems of the included studies.

In conclusion, the IL-28B allelic variation has a predictive value in the protease inhibitor-based triple-therapy of chronically HCV genotype-1 infected patients and it differs among DAA types. However, the effect on the odds of a SVR is smaller than the one regarding IL-28B and SOC. We recommend IL-28B genotyping also in the case of SMP-based triple therapy. VNP based regime was the only triple therapy which was not associated with higher SVR rates for IL-28B-CC-genotype patients. Furthermore, prospective studies need to be conducted for the understanding of IL-28B-genotype predictive role in HCV triple-therapy.

#### **ACKNOWLEDGMENTS**

We would like to thank Dr. Imke Hoell for the revision of the manuscript.

# **COMMENTS**

#### **Background**

Hepatitis C is a world health problem and represents a dynamic field of research for new therapeutic options. The interleukin-28B (IL-28B) single nucleotide polymorphism (SNP) is a predictor of sustained virological response for hepatitis C genotype-1 patients treated with pegylated-Interferon-α and ribavirin as the standard of care. Recently, direct antiviral agents have been developed which, in addition to the standard of care, obtain higher sustained virological



response rates, but with higher costs and side effects.

#### Research frontiers

IL-28B is a solid genetic predictor in the therapy of hepatitis C patients treated with interferon and ribavirin. In the era of new therapeutic options for hepatitis C, the current research hotspot is to evaluate the predictive value of IL-28B in different protease inhibitor-based triple-therapies.

#### Innovations and breakthroughs

This meta-analysis demonstrates that  $\overline{\text{IL}}$ -28B has a predictive value on protease inhibitor-based triple-therapy. This predictability differs among protease inhibitors.

#### **Applications**

This study suggests that IL-28B could be used as a genetic predictive factor for antiviral response in hepatitis C genotype 1 patients treated with protease inhibitor-based triple-therapy.

#### Terminology

Direct antiviral agents such as protease inhibitors are newly developed drugs against hepatitis C. In combination with Interferon and Ribavirin they constitute the triple therapy for hepatitis C. SNP within the interleukin 28B gene as a genetic marker is associated with sustained virological response in the treatment of hepatitis C.

#### Peer review

Author guidelines has been followed properly in preparing the manuscript. Literature review is adequate. The references are appropriate and relevant. Table and figures reflect the major findings of the study, and they are appropriately presented.

# **REFERENCES**

- Marinho RT, Barreira DP. Hepatitis C, stigma and cure. World J Gastroenterol 2013; 19: 6703-6709 [PMID: 24187444 DOI: 10.3748/wjg.v19.i40.6703]
- 2 Hu KQ, Tong MJ. The long-term outcomes of patients with compensated hepatitis C virus-related cirrhosis and history of parenteral exposure in the United States. *Hepatology* 1999; 29: 1311-1316 [PMID: 10094980]
- 3 **Fattovich G**, Giustina G, Degos F, Tremolada F, Diodati G, Almasio P, Nevens F, Solinas A, Mura D, Brouwer JT, Thomas H, Njapoum C, Casarin C, Bonetti P, Fuschi P, Basho J, Tocco A, Bhalla A, Galassini R, Noventa F, Schalm SW, Realdi G. Morbidity and mortality in compensated cirrhosis type C: a retrospective follow-up study of 384 patients. *Gastroenterology* 1997; **112**: 463-472 [PMID: 9024300]
- 4 Yano M, Kumada H, Kage M, Ikeda K, Shimamatsu K, Inoue O, Hashimoto E, Lefkowitch JH, Ludwig J, Okuda K. The long-term pathological evolution of chronic hepatitis C. *Hepatology* 1996; 23: 1334-1340 [PMID: 8675148]
- 5 **Scheel TK**, Rice CM. Understanding the hepatitis C virus life cycle paves the way for highly effective therapies. *Nat Med* 2013; **19**: 837-849 [PMID: 23836234]
- 6 Manns MP, McHutchison JG, Gordon SC, Rustgi VK, Shiffman M, Reindollar R, Goodman ZD, Koury K, Ling M, Albrecht JK. Peginterferon alfa-2b plus ribavirin compared with interferon alfa-2b plus ribavirin for initial treatment of chronic hepatitis C: a randomised trial. *Lancet* 2001; 358: 958-965 [PMID: 11583749]
- 7 Hadziyannis SJ, Sette H, Morgan TR, Balan V, Diago M, Marcellin P, Ramadori G, Bodenheimer H, Bernstein D, Rizzetto M, Zeuzem S, Pockros PJ, Lin A, Ackrill AM. Peginterferon-alpha2a and ribavirin combination therapy in chronic hepatitis C: a randomized study of treatment duration and ribavirin dose. *Ann Intern Med* 2004; 140: 346-355 [PMID: 14996676]
- 8 Choo QL, Richman KH, Han JH, Berger K, Lee C, Dong C, Gallegos C, Coit D, Medina-Selby R, Barr PJ. Genetic organization and diversity of the hepatitis C virus. *Proc Natl Acad Sci USA* 1991; 88: 2451-2455 [PMID: 1848704]
- 9 McHutchison JG, Lawitz EJ, Shiffman ML, Muir AJ, Galler GW, McCone J, Nyberg LM, Lee WM, Ghalib RH, Schiff ER,

- Galati JS, Bacon BR, Davis MN, Mukhopadhyay P, Koury K, Noviello S, Pedicone LD, Brass CA, Albrecht JK, Sulkowski MS. Peginterferon alfa-2b or alfa-2a with ribavirin for treatment of hepatitis C infection. *N Engl J Med* 2009; **361**: 580-593 [PMID: 19625712]
- Poordad F, Dieterich D. Treating hepatitis C: current standard of care and emerging direct-acting antiviral agents. *J Viral Hepat* 2012; 19: 449-464 [PMID: 22676357 DOI: 10.1111/j.1365-2893.2012.01617.x]
- 11 Reesink HW, Zeuzem S, Weegink CJ, Forestier N, van Vliet A, van de Wetering de Rooij J, McNair L, Purdy S, Kauffman R, Alam J, Jansen PL. Rapid decline of viral RNA in hepatitis C patients treated with VX-950: a phase Ib, placebo-controlled, randomized study. Gastroenterology 2006; 131: 997-1002 [PMID: 17030169]
- Poordad F, McCone J, Bacon BR, Bruno S, Manns MP, Sulkowski MS, Jacobson IM, Reddy KR, Goodman ZD, Boparai N, DiNubile MJ, Sniukiene V, Brass CA, Albrecht JK, Bronowicki JP. Boceprevir for untreated chronic HCV genotype 1 infection. N Engl J Med 2011; 364: 1195-1206 [PMID: 21449783 DOI: 10.1056/NEJMoa1010494]
- Manns MP, Gane E, Rodriguez-Torres M, Stoehr A, Yeh CT, Marcellin P, Wiedmann RT, Hwang PM, Caro L, Barnard RJ, Lee AW. Vaniprevir with pegylated interferon alpha-2a and ribavirin in treatment-naïve patients with chronic hepatitis C: a randomized phase II study. *Hepatology* 2012; 56: 884-893 [PMID: 22473713 DOI: 10.1002/hep.25743]
- 14 Ciesek S, Steinmann E, Wedemeyer H, Manns MP, Neyts J, Tautz N, Madan V, Bartenschlager R, von Hahn T, Pietschmann T. Cyclosporine A inhibits hepatitis C virus non-structural protein 2 through cyclophilin A. *Hepatology* 2009; 50: 1638-1645 [PMID: 19821520 DOI: 10.1002/hep.23281]
- 15 Kau A, Vermehren J, Sarrazin C. Treatment predictors of a sustained virologic response in hepatitis B and C. J Hepatol 2008; 49: 634-651 [PMID: 18715665 DOI: 10.1016/ j.jhep.2008.07.013]
- Fried MW, Hadziyannis SJ, Shiffman ML, Messinger D, Zeuzem S. Rapid virological response is the most important predictor of sustained virological response across genotypes in patients with chronic hepatitis C virus infection. *J Hepatol* 2011; 55: 69-75 [PMID: 21145856 DOI: 10.1016/j.jhep.2010.10.032]
- 17 Ge D, Fellay J, Thompson AJ, Simon JS, Shianna KV, Urban TJ, Heinzen EL, Qiu P, Bertelsen AH, Muir AJ, Sulkowski M, McHutchison JG, Goldstein DB. Genetic variation in IL28B predicts hepatitis C treatment-induced viral clearance. *Nature* 2009; 461: 399-401 [PMID: 19684573 DOI: 10.1038/nature08309]
- Suppiah V, Moldovan M, Ahlenstiel G, Berg T, Weltman M, Abate ML, Bassendine M, Spengler U, Dore GJ, Powell E, Riordan S, Sheridan D, Smedile A, Fragomeli V, Müller T, Bahlo M, Stewart GJ, Booth DR, George J. IL28B is associated with response to chronic hepatitis C interferon-alpha and ribavirin therapy. *Nat Genet* 2009; 41: 1100-1104 [PMID: 19749758 DOI: 10.1038/ng.447]
- Tanaka Y, Nishida N, Sugiyama M, Kurosaki M, Matsuura K, Sakamoto N, Nakagawa M, Korenaga M, Hino K, Hige S, Ito Y, Mita E, Tanaka E, Mochida S, Murawaki Y, Honda M, Sakai A, Hiasa Y, Nishiguchi S, Koike A, Sakaida I, Imamura M, Ito K, Yano K, Masaki N, Sugauchi F, Izumi N, Tokunaga K, Mizokami M. Genome-wide association of IL28B with response to pegylated interferon-alpha and ribavirin therapy for chronic hepatitis C. Nat Genet 2009; 41: 1105-1109 [PMID: 19749757 DOI: 10.1038/ng.449]
- 20 Lawitz E, Rodriguez-Torres M, Stoehr A, Gane EJ, Serfaty L, Bhanja S, Barnard RJ, An D, Gress J, Hwang P, Mobashery N. A phase 2B study of MK-7009 (vaniprevir) in patients with genotype 1 HCV infection who have failed previous pegylated interferon and ribavirin treatment. *J Hepatol* 2013; 59: 11-17 [PMID: 23439259 DOI: 10.1016/j.jhep.2013.02.008]



- 21 Poordad F, Bronowicki JP, Gordon SC, Zeuzem S, Jacobson IM, Sulkowski MS, Poynard T, Morgan TR, Molony C, Pedicone LD, Sings HL, Burroughs MH, Sniukiene V, Boparai N, Goteti VS, Brass CA, Albrecht JK, Bacon BR. Factors that predict response of patients with hepatitis C virus infection to boceprevir. *Gastroenterology* 2012; 143: 608-18.e1-5 [PMID: 22626609 DOI: 10.1053/j.gastro.2012.05.011]
- 22 Fried MW, Buti M, Dore GJ, Flisiak R, Ferenci P, Jacobson I, Marcellin P, Manns M, Nikitin I, Poordad F, Sherman M, Zeuzem S, Scott J, Gilles L, Lenz O, Peeters M, Sekar V, De Smedt G, Beumont-Mauviel M. Once-daily simeprevir (TMC435) with pegylated interferon and ribavirin in treatment-naïve genotype 1 hepatitis C: the randomized PILLAR study. Hepatology 2013; 58: 1918-1929 [PMID: 23907700 DOI: 10.1002/hep.26641]
- 23 Bronowicki JP, Hezode C, Bengtsson L, Pol S, Bourliere M, Serfaty L, De Ledinghen V, Tran A, Benhamou Y, Grange JD, Mathurin P, Marcellin P, Trepo C, Zarski J-P, Seepersaud S, Kelliher K, Botfield M, Pawlotsky J-M. 100% Svr in Il28b Cc Patients Treated with 12 Weeks of Telaprevir, Peginterferon and Ribavirin in the Prove2 Trial. J Hepatol 2012; 56 (Suppl A2): 430-431 Available from: URL: http://www.natap.org/2012/EASL/EASL\_43.htm
- 24 Sulkowski MS, Asselah T, Lalezari J, Ferenci P, Fainboim H, Leggett B, Bessone F, Mauss S, Heo J, Datsenko Y, Stern JO, Kukolj G, Scherer J, Nehmiz G, Steinmann GG, Böcher WO. Faldaprevir combined with pegylated interferon alfa-2a and ribavirin in treatment-naïve patients with chronic genotype 1 HCV: SILEN-C1 trial. *Hepatology* 2013; 57: 2143-2154 [PMID: 23359516 DOI: 10.1002/hep.26276]
- 25 Akuta N, Suzuki F, Hirakawa M, Kawamura Y, Yatsuji H, Sezaki H, Suzuki Y, Hosaka T, Kobayashi M, Kobayashi M, Saitoh S, Arase Y, Ikeda K, Chayama K, Nakamura Y, Kumada H. Amino acid substitution in hepatitis C virus core region and genetic variation near the interleukin 28B gene predict viral response to telaprevir with peginterferon and ribavirin. Hepatology 2010; 52: 421-429 [PMID: 20648473]
- 26 Flamm SL, Lawitz E, Jacobson I, Bourlière M, Hezode C, Vierling JM, Bacon BR, Niederau C, Sherman M, Goteti V, Sings HL, Barnard RO, Howe JA, Pedicone LD, Burroughs MH, Brass CA, Albrecht JK, Poordad F. Boceprevir with peginterferon alfa-2a-ribavirin is effective for previously treated chronic hepatitis C genotype 1 infection. Clin Gastroenterol Hepatol 2013; 11: 81-87.e4; quiz e5 [PMID: 23064222 DOI: 10.1016/j.cgh.2012.10.006]
- Jacobson IM, Catlett I, Marcellin P, Bzowej NH, Muir AJ, Adda N Bengtsson L, George S, Seepersaud S, Ramachandran R, Sussky K, Kauffman RS, Botfield M. Telaprevir substantially improved SVR rates across all IL28B genotypes in the ADVANCE trial. *J Hepatol* 2011; 54 (Suppl 1): S542-S543 [DOI: 10.1016/S0168-8278(11)61371-8]
- 28 Pol S, Aerssens J, Zeuzem S, Andreone P, Lawitz EJ, Roberts S, Younossi Z, Foster GR, Focaccia R, Horban A, Pockros PJ, Van Heeswijk RP, De Meyer S, Luo D, Botfield M, Beumont M, Picchio G. Limited impact of IL28B genotype on response rates in telaprevir-treated patients with prior treatment failure. J Hepatol 2013; 58: 883-889 [PMID: 23321318 DOI:

- 10.1016/j.jhep.2012.12.023]
- 29 Pinheiro JC, Bates DM. Mixed-effects models in S and S plus Springer- Verlag, 2000 Available from: URL: http://link. springer.com/book/10.1007/b98882
- 30 Kass RE, Raftery AE. Bayes factors. J Am Stat Assoc 1995; 90: 773-795 [DOI: 10.1080/01621459.1995.10476572]
- Prokunina-Olsson L, Muchmore B, Tang W, Pfeiffer RM, Park H, Dickensheets H, Hergott D, Porter-Gill P, Mumy A, Kohaar I, Chen S, Brand N, Tarway M, Liu L, Sheikh F, Astemborski J, Bonkovsky HL, Edlin BR, Howell CD, Morgan TR, Thomas DL, Rehermann B, Donnelly RP, O'Brien TR. A variant upstream of IFNL3 (IL28B) creating a new interferon gene IFNL4 is associated with impaired clearance of hepatitis C virus. Nat Genet 2013; 45: 164-171 [PMID: 23291588 DOI: 10.1038/ng.2521]
- 32 **Bibert S**, Roger T, Calandra T, Bochud M, Cerny A, Semmo N, Duong FH, Gerlach T, Malinverni R, Moradpour D, Negro F, Müllhaupt B, Bochud PY. IL28B expression depends on a novel TT/-G polymorphism which improves HCV clearance prediction. *J Exp Med* 2013; **210**: 1109-1116 [PMID: 23712427 DOI: 10.1084/jem.20130012]
- 33 Amanzada A, Kopp W, Spengler U, Ramadori G, Mihm S. Interferon-λ4 (IFNL4) transcript expression in human liver tissue samples. PLoS One 2013; 8: e84026 [PMID: 24376784 DOI: 10.1371/journal.pone.0084026]
- 34 **Karchava M**, Sharvadze L, Chkhartishvili N, Nelson K, Gochitashivli N, Gatserelia L, Dvali N, Dolmazashvili E, Dzigua L, Badridze N, Zhamutashvili M, Tsertsvadze T. IL28B favorable genotype and ultrarapid viral response as the earliest treatment predictors of a sustained viral response in a Georgian cohort infected with the hepatitis C genotype 1. *Eur J Gastroenterol Hepatol* 2012; **24**: 817-823 [PMID: 22569080 DOI: 10.1097/MEG.0b013e328353fd11]
- 35 Chu TW, Kulkarni R, Gane EJ, Roberts SK, Stedman C, Angus PW, Ritchie B, Lu XY, Ipe D, Lopatin U, Germer S, Iglesias VA, Elston R, Smith PF, Shulman NS. Effect of IL28B genotype on early viral kinetics during interferon-free treatment of patients with chronic hepatitis C. Gastroenterology 2012; 142: 790-795 [PMID: 22248659 DOI: 10.1053/j.gastro.2011.12.057]
- Zeuzem S, Buggisch P, Agarwal K, Marcellin P, Sereni D, Klinker H, Moreno C, Zarski JP, Horsmans Y, Mo H, Arterburn S, Knox S, Oldach D, McHutchison JG, Manns MP, Foster GR. The protease inhibitor, GS-9256, and non-nucleoside polymerase inhibitor tegobuvir alone, with ribavirin, or pegylated interferon plus ribavirin in hepatitis C. Hepatology 2012; 55: 749-758 [PMID: 22006408 DOI: 10.1002/hep.24744]
- 37 Hagan LM, Sulkowski MS, Schinazi RF. Cost analysis of sofosbuvir/ribavirin versus sofosbuvir/simeprevir for genotype 1 hepatitis C virus in interferon-ineligible/intolerant individuals. *Hepatology* 2014; 60: 37-45 [PMID: 24677184 DOI: 10.1002/hep.27151]
- 38 **Petta S**, Cabibbo G, Enea M, Macaluso FS, Plaia A, Bruno R, Gasbarrini A, Craxì A, Cammà C. Cost-effectiveness of sofosbuvir-based triple therapy for untreated patients with genotype 1 chronic hepatitis C. *Hepatology* 2014; **59**: 1692-1705 [PMID: 24691835 DOI: 10.1002/hep.27010]
- P- Reviewer: Dirchwolf M, Fan YB, Penkova-Radicheva MP, Quansah R S- Editor: Ji FF L- Editor: A E- Editor: Wu HL







# Published by Baishideng Publishing Group Inc

8226 Regency Drive, Pleasanton, CA 94588, USA

Telephone: +1-925-223-8242

Fax: +1-925-223-8243

E-mail: bpgoffice@wjgnet.com
Help Desk: http://www.wjgnet.com/esps/helpdesk.aspx
http://www.wjgnet.com

